



# COMPANY PROFILE



The JOHA Industry is belong to Joha Mei Lau, Hong Kong, which is a high-tech enterprise specilizing in the research, development, production and sales of capsule house and tiny house. JOHA is dedicated to offering a sophisticated and smart micro-hotel solution for hotel, resort, and Airbnb. JOHA develops an innovative, high-design, self-contained cabin that uses prefab structural components to reduce disturbance to the site and minimize environmental impact. JOHA provides travelers with the appeal of "living in the scenery. JOHA's factory is located inHong Kong. With a 40,000 square meter factory and 200 workers, the company employs an ERP and MES production management execution system, which allows it to produce up to 500 houses per month while reducing lead times to 20-25 days. JOHA offers a full suite of design and development solutions for large-scale projects and is available in both complete and disassembled shipments, with disassembled shipments that will reduce the cost of shipping for high volume purchases.

# **BRAND INTRODUCTION**



# Independent research and development

JOHA industry is committed to scientific and technological innovation, has a top design team and manufacturing plant, the use of industry advanced energy saving, building structure technology, invested in the research and development of Apple cabin"products, to create a variety of conditions to meet the living conditions of comfortable hotel products, for people to bring more travel and lifestyle

# High efficiency, high quality and cost-effective

No foundation, applicable to all terrain, no damage to the ecological environment, no building waste, ecological environmental protection. In the factory, 40 days of production, assembly and disassembly, integrated transportation, 2 hours of on-site installation, no need for secondary decoration, shorten the construction cycle, equipped with fully intelligent home appliance control system, panoramic vision, own flow

## Product quality and service are guaranteed

The main structure of the product is special steel structure. The design stability of the structure is strong, and the wind resistance is strengthened. The main material is made of high strength composite material and galvanized sheet, which has high safety and strong protection. By professional soft decoration designers to create space design scheme for customers, design team/architect team. According to the actual situation of the project and customer requirements, planning and design, including consulting, overall planning, space design, supporting facilities. Construction drawing, etc.



# Rich export experience

We have rich export experience and have exported to many countries including the United States, Australia, Greece, Indonesia, Philippines, South Korea, Saudi Arabia, etc. Reaching 80 countries, Our Factory Area 40,000 square meters Annual Production Capacity 6000 units, Production Cycle: 25 days.



# **COOPERATION BRAND**









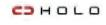








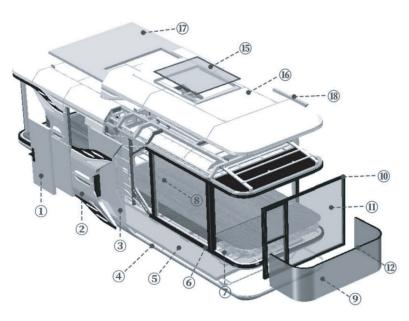






# **Better material selection**

Layers of screening, the use of better materials than the market, craftsmanship, in order to produce high quality products, so that customers more trust in our brand.



1. Stainless Steel Security Door	11. LOW-E 8+12A+8 Tempered Glass
Aviation Aluminum 2.5mm thick housing	12. Stainless Steel Handrail
3. LOW-E 8+12A+8 Tempered Glass	13. Cement Fiber Board
4. Bottom: Aviation	14. SPC Flooring + Moisture-proof
Aluminum Panel	Cotton
5. Bottom:Polyurethane Thermal Insulation	15. 6+1.5mm+6 Laminated Glass
6. Galvanized Steel Tube	16. Aviation Aluminum
Frame structure	Exterior trim plate
7. Galvanized Sheet	17. Top: Polyurethane Thermal
Sandwich Plate	Insulation
8. Wood Plastic	18. Side: Polyurethane
Composites Board	Thermal Insulation
9. 6+1.5mm+6 Laminated	19. Side: Polyurethane Thermal Insulation
10. Bridge-cutoff	20 Bottom&Side: OSB board +
Aluminum Alloy	Metal Plate

# **R&D Design**

According to international production standards, the structure is more robust.





# **Process technology**

Continuously innovate and upgrade, optimizing the appearance.







# **All-round Upgrade**

More advanced assembly and disassembly processes





# **Dubai Emaar Properties (EMAAR)**

The largest real estate developer in the Middle East and one of the top ten real estate developers. Since its establishment in 1997. Mohamed Alabbar has grow from a local company to a global presence. He was born in 1956 and is a businessman and global entrepreneur from the United Arab Emirates. He is the founder and chairman of Emgar Properties and a developer of the Khalifa Tower and Dubai Shopping Center. He is also the founder and director of a e-commerce giant Noon.com, and the chairman of the largest GCC e-commerce company in the Arab world and the US Fooc Industry Group. Mohamed Alabbar works for the government and serves as the founding.











## **JOHA Korea**

JOHA Korea is a Korean agency established by a Korean listed company in cooperation with JOHA Hong Kong. It is located in the prime location of 8, Eonju-ro 153-gil, Gangnam-gu, Seoul, Republic of Korea. JOHA Korea has four exhibition halls in Korea. Located in Yeoju (Exhibition Hall), Pre-Sales/LAGOM World, Jeju Island (Pavilion), Gangwon Province (Exhibition Hall) JOHA













## LLC "Mira group"

The company is committed to building houses for permanent residence and vacation. The years of experience of our staff allow us to combine the key capabilities of modern house construction. Such as professional design, original design, high-quality factory production, housing installation, including in hard-to-reach places.













## **PAP GROUP**

With a remarkable legacy spanning over 50 years, PAP Group stands as a globally recognized company, renowned for taking part in groundbreaking projects and exploring the possibilities of innovative ideas.










#### **HOUSE OF HABITATS**

Its parent company 4x4built has been operating in the Australian construction industry for more than 20 years. The company's board members are familiar with housing construction/interior design/building standards/operation and promotion/import and export and other related fields. They are committed to deeply integrating prefabricated houses with the local market and bringing better living experience to Australian citiz. import and export and other related fields. They are committed to deeply integrating prefabricated houses with the local market and bringing better living experience to Australian citiz.

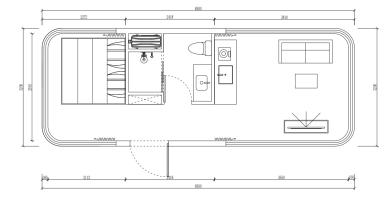


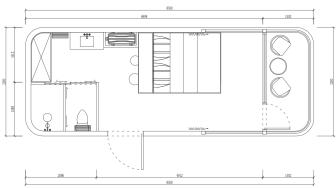






No balcony Type











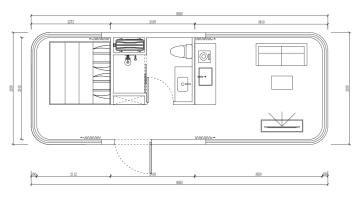


# TWO MATERIALS ARE AVAILABLE

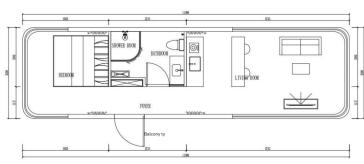
-Carbon crystal plate - Aluminum plate And the interior layout can be changed and customized needed.

No balcon

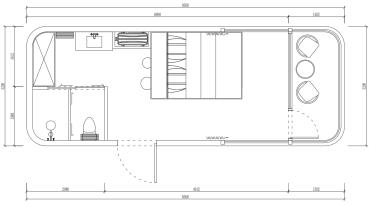
# Balcony Type



# Interior layout for cold regions



# No balcony







# OPTIONAL SIZE

**Balcony Type** 

**Ground floor size:** 9000\*3200\*3200mm **Second floor size:** 6000\*3000\*2250mm

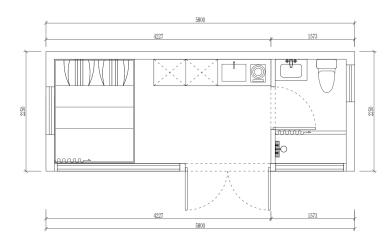
Area of structure: 46.8m<sup>2</sup>
Accommodate up to: 8-10 people

JH-D6





# JH-A1



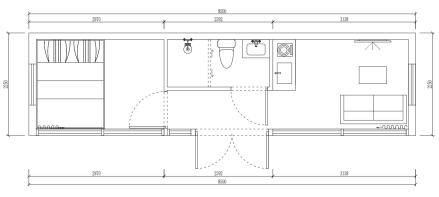


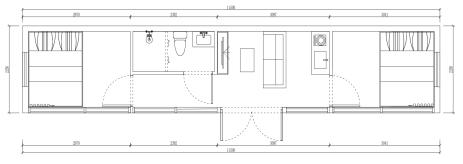


Size: 5800\*2250\*2450mm Area of structure:  $13m^2$  Accommodate up to: 1-2 people



Size: 8500\*2250\*2450mm Area of structure: 19.1m<sup>2</sup> Accommodate up to: 1-4 people







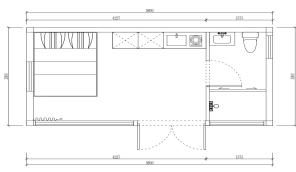
Size: 11500\*2250\*2450mm Area of structure: 25.8m² Accommodate up to: 4-6 people





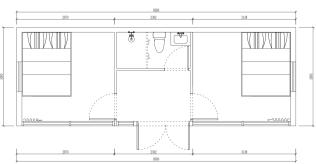
# Glass steel apple cabin



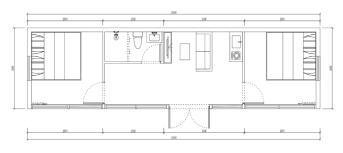


Size: 5800\*3000\*3200mm Area of structure: 17.4m² Accommodate up to: 1-2 people





Size: 8500\*3000\*3200mm Area of structure: 25.5m<sup>2</sup> Accommodate up to: 2-6 people





Size: 11500\*3000\*3200mm Area of structure: 34.5m² Accommodate up to: 3-8 people



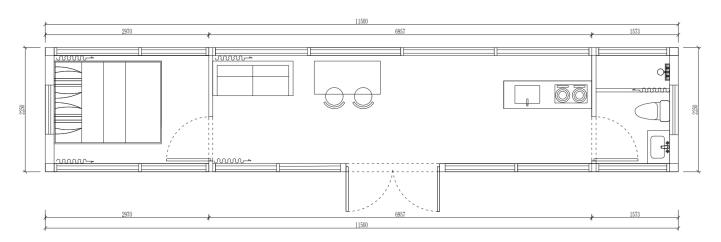








# **OPTIONAL SIZE**



Size: 11500\*2250\*2450mm Area of structure:  $25.8m^2$ 

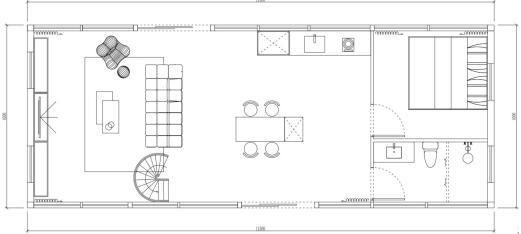
Accommodate up to: 2-6 people

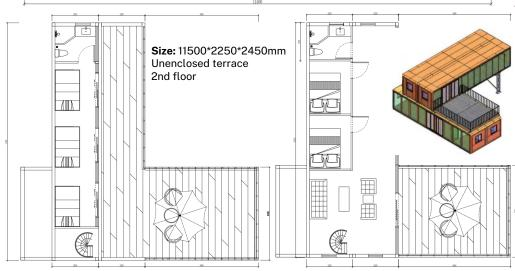




Ground floor Size: 11500\*4500\*2450mm Area of structure: 51.7m<sup>2</sup> Accommodate up to: 4-10 people

Second Floor Size: 11500\*2250\*2450mm Pavilion 11500\*4500\*2450mm Area of structure: 25.8m<sup>2</sup>/51.7m<sup>2</sup> Accommodate up to: 4-10 people





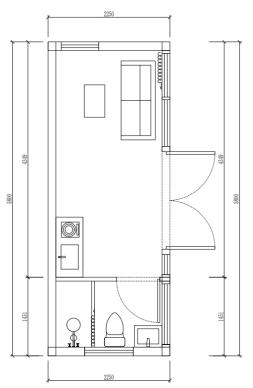


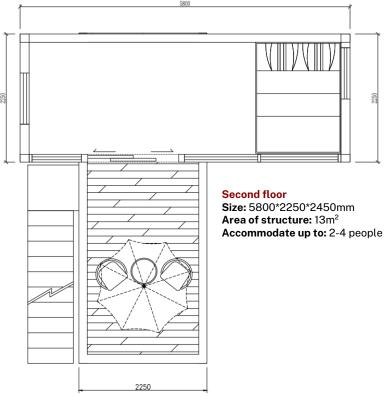


Size: 11500\*4500\*2450mm Enclosed cabin half terrace 2nd floor









**Ground floor** 

Size: 5800\*2250\*2450mm

Area of structure: 13m<sup>2</sup> Accommodate up to: 2-4 people





## **Ground floor**

Size: 11500\*2250\*2450mm Area of structure: 132.2m² Accommodate up to: 8-16people







The four hulls are spliced into two layers

OPTIONAL SIZE





# JH-D4



# OPTIONAL SIZE

Second floor
Size: 5800\*2250\*2450mm
Area of structure: 13m<sup>2</sup>
Accommodate up to: 2-4 people

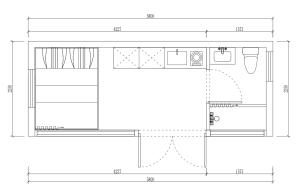




Ground floor Size: 5800\*2250\*2450mm Area of structure: 13m<sup>2</sup> Accommodate up to: 2-4 people











Size: 8500\*2250\*2450mm Accommodate up to: 2-4 people

Area of structure: 19.1m<sup>2</sup>

Size: 11500\*2250\*2450mm Accommodate up to: 2-6 people

Area of structure: 25.8m2



# JH-M1

Size: 2250\*2250\*2250mm Area of structure: 5m2 Accommodate up to: 1-2 people

# JH-M2

Size: 2250\*2250\*2250mm Area of structure: 5m<sup>2</sup> Accommodate up to: 1-2 people















Size: 5500\*2250\*2450mm (including bathroom)

Area of structure: 12.4m²

Accommodate up to: 1-2 people



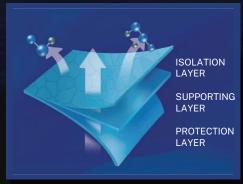


# Starry Sky Room 2022 FIFA World Cup cooperative

production factories in Qatar



















# **Crafted With**

# **Exquisite Quality**

Super GB wall thickness aluminum frame
Polymer PC endurance plate is used as the
main material
20 years rubber strip warranty
Excellent air tightness
Mold plastic hot bending
Class BfireproofPC German Bayer board





































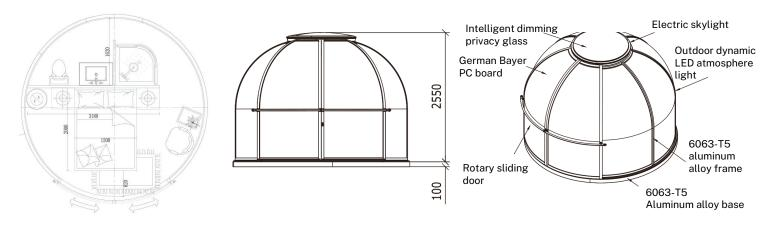


# ENGINEERING CASE











# **PARAMETER DETAILS**

Project	Project Tec	chnical Parameter	
Main structure system	Туре	HT-TC-ø4.5(Starry Castle)	
	Length of side	4.5m	
	Hem width	4.5m	
	Top height	2.75m	
	Interior area	15.9 m²	
	Circular lobe number	10 pieces	
	Frame material	6063-T5 Aluminum profile (three colors optional)	
	Material of wall	PC board 3.0mm thickness	
	Gate system	Rotary sliding door	
	Wind load	100 km /h(0.5KN/ m²)	
Interior Floor (Optional)	Height	100mm	
	Materials	Aluminum circle beam, aluminum keel, 18mm solid wood Laminated, PVC surface locking floor	
Intelligent lighting system in space	Roof	LED main light source (remote control adjustable) standard	
	Bottom	LED auxiliary light source (remote control adjustable) standard	
Package Weight	Package size (mm)	Wooden box size (mm)-3250×1830×1390	
	Volume	8.3m³	
	Theoretical weight	600kg / suit (excluding floor base)	
Optional accessories	tor • Outdoor LED ambient light • Air to air conditioning • Electric inte	<ul> <li>Indoor floor · Curtain · Dimmer skylight · Electric lifting skylight · Fresh air ventilator · Outdoor LED ambient light</li> <li>Air to air conditioning · Electric intelligent moving door</li> <li>· Waterproof outdoor smart lock · Aluminum base</li> </ul>	
Usage Scenarios	Various campsites in scenic spots ,Garden View, Spa Resort, Water Park Lounge, Rest Leisure Travel Holiday, Internet celebrity Home stay, Specialty Restaurant, Villa Sun Room, Gym, Chess tea room, etc		

## Comment

Product color: Tiffany Blue, metal sand gray, Hermes Orange.

• Is ofr optional configuration The company reserves the right to modify the parameters, configuration, color, material and other information of the product and the right to final interpretation. If the materials provided are changed, the latest release shall prevail.

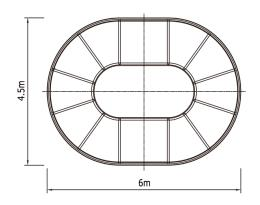


# H+4560

Starry Sky Room Series

360°

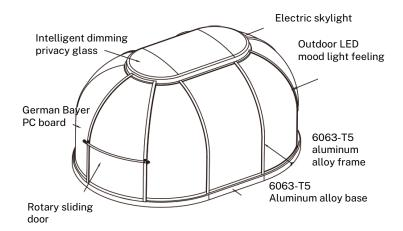
Omnidirectional Transparency

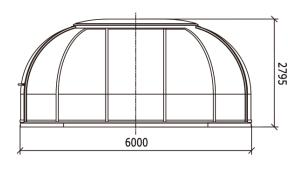














# **PARAMETER DETAILS**

Project	Project Tec	chnical Parameter	
Main structure system	Туре	HT-TC-4.5×6.0	
	Length of side	6m	
	Hem width	4.5m	
	Top height	2.75m(Excluding skylight lifting height)	
	Interior area	22.65 m <sup>2</sup>	
	Circular lobe number	12 pieces	
	Frame material	6063-T5 Aluminum profile (three colors optional)	
	Material of wall	PC board 3.0mm thickness	
	Gate system	Flat door (open outside)	
	Wind load	100 km /h(0.5KN/ m²)	
Interior Floor (Optional)	Height	100mm	
	Materials	Aluminum circle beam, aluminum keel, 18mm solid wood Laminated, PVC surface locking floor	
Intelligent lighting system in space	Roof	LED main light source (remote control adjustable) standard	
	Bottom	LED auxiliary light source (remote control adjustable) standard	
Package Weight	Package size (mm)	Wooden box size (mm)-3300×1850×1920	
	Volume	11.72m <sup>3</sup>	
	Theoretical weight	680kg / suit (excluding floor base)	
Optional accessories	tor • Outdoor LED ambient light • Air to air conditioning • Electric inte	<ul> <li>Indoor floor · Curtain · Dimmer skylight · Electric lifting skylight · Fresh air ventilator · Outdoor LED ambient light</li> <li>· Air to air conditioning · Electric intelligent moving door</li> <li>· Waterproof outdoor smart lock · Aluminum base</li> </ul>	
Usage Scenarios	Various campsites in scenic spots ,Garden View, Spa Resort, Water Park Lounge, Rest Leisure Travel Holiday, Internet celebrity Home stay, Specialty Restaurant, Villa Sun Room, Gym, Chess tea room, etc		

## Comment

Product color: Tiffany Blue, metal sand gray, Hermes Orange.

• Is ofr optional configuration The company reserves the right to modify the parameters, configuration, color, material and other information of the product and the right to final interpretation. If the materials provided are changed, the latest release shall prevail.



# **Dome Starry Sky Room Series**

The configuration and optional configuration are the same except for the size difference



#### Starry Sky Room - ø3.0

- ø: 3000 H:2450 Area: 7.06m<sup>2</sup> 1-2 People
- Applicable Scenarios Café Western Restaurant



#### Starry Sky Room - ø3.5

- · ø: 3500 H:2600 Area: 9.62m2 1-2 People
- ·Applicable Scenarios Café Western Restaurant



#### Starry Sky Room - ø4.0

ø: 4000 H:2750 Area:12.56m² · Bed & Breakfast for 1-2 People Restaurant for 8-10 People Lounge, Tea Room Multipurpose Room



#### Starry Sky Room - ø4.5

• ø: 4500 H:2750 Area: 15.9m² · Bed & Breakfast for 1-2 People Restaurant for 6-10 People Lounge, Tea Room Multipurpose Room



#### Starry Sky Room - ø5.0

• ø: 5000 H:2750 Area: 19.62m² · Bed & Breakfast for 1-2 People Restaurant for 8-16 People Lounge, Tea Room, Multipurpose Room



#### Starry Sky Room - ø5.5

• ø: 5500 H:3000 Area: 23.72m² · Bed & Breakfast for 2-4 People Restaurant for 10-20 People Lounge, Tea Room, Multipurpose



## Starry Sky Room - ø6.0

- ø: 6000 H:3300 Area: 28.2m²
- · Bed & Breakfast for 1-2 People Restaurant for 16-26 People Lounge, Tea Room Multipurpose Room



## Starry Sky Room - ø6.5

- ø: 6500 H:3300
- Area: 33.1m<sup>2</sup>
- · Bed & Breakfast for 2-4 People Restaurant for 16-30 People Lounge, Tea Room Multipurpose Room



# **Oval Luxury Starry Sky Room Series**

The configuration and optional configuration are the same except for the size difference



#### Starry Sky Room - ø3.0-4.5

- ø: 3000 L:4500 H:3000 Area: 12
- Bed & Breakfast for 1-2 People Restaurant for 3-5 People Lounge, Tea Room, Multipurpose



#### Starry Sky Room - ø3.5-5.5

- ø: 500 L:5500 H:2650 Area: 14.87
- Bed & Breakfast for 1-2 People Restaurant for 6-10 People Lounge, Tea Room, Multipurpose



#### Starry Sky Room - ø4.0-5.5

- ø: 4000 L:5500 H:2750 Area: 18.5m<sup>2</sup> Restaurant for 8-10 People
- · Bed & Breakfast for 1-2 People Lounge, Tea Room Multipurpose Room



#### Starry Sky Room - ø4.5-6.0

- ø: 4500 L:6000 H:2750 Area: 22.65m<sup>2</sup>
- Bed & Breakfast for 2-4 People Restaurant for 8-12 People Lounge, Tea Room Multipurpose Room



### Starry Sky Room - ø5.0

- ø: 5000 H:6500 Area: 23m<sup>2</sup>
- · Bed & Breakfast for 2-4 People Restaurant for 6-10 People Lounge, Tea Room, Multipurpose Room



### Starry Sky Room - ø5.5-7.0

- ø: 5500 L:7000 H:2750 Area: 27.12m<sup>2</sup>
- · Bed & Breakfast for 2-4 People Restaurant for 8-18 People Lounge, Tea Room, Multipurpose



#### Starry Sky Room - ø6.0-7.5

- ø: 6000 H:3300 Area: 37.26m<sup>2</sup>
- Bed & Breakfast for 2-4 People Restaurant for 16-26 People Lounge, Tea Room Multipurpose Room



#### Starry Sky Room - ø6.5-8.0

- ø: 6500 L:8000 H:3300 Area: 42.9m<sup>2</sup>
- · Bed & Breakfast for 2-4 People Restaurant for 16-30 People Lounge, Tea Room Multipurpose Room



# **MODE OF TRANSPORT**

# Foreign mode of transport

After the external packaging of the product is finished, it is transported in the container. Products from the factory to the site of the camp during the journey, will adopt strict safety protection measures to ensure safety and stability in transportation.



# PRODUCT APPLICATION SCENARIOS





Wild luxury accommodation Outdoor equipment exhibition

Theme concert Design experience week





The newly opened establishment comprises a fine dining restaurant, a cozy café, and an exquisite B&B with stunning views of the stars.



Mobile Shop Mobile House Mobile/sharing/ecology






Travel to study
Education and medical care
Health care and old-age care
League building and expansion















The total area of JOHA factory is about 40,000 square meters, more than 200 production personnel, monthly capacity reach 500 units. The core production team are all founders.

Adhering to the production and management philosophy of providing customers with the best,highest quality, most ideal and most up-to-date products, each production and delivery process of products is strictly controlled, in order to achieve the best product quality and smart appearance

# **HONORS AND CERTIFICATES**

























# HOW TO FIND US

# **WEB**

www.Johasmarthomes.com

# **ADDRESS**

153 Hoi Bun Road, Fan Kwai Tong, Hong Kong

# **SOCIAL MEDIA**



Joha Industry. Ltd (Joha Smart Home)